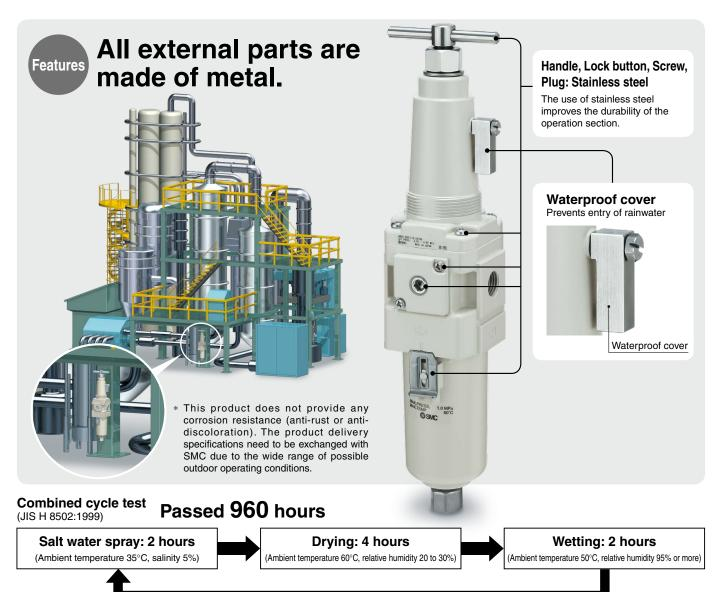
Specialized Product PG information

Filter Regulator Improved durability in outdoor environments

AW30/40/60-□□*-2*□*-B-X2709*



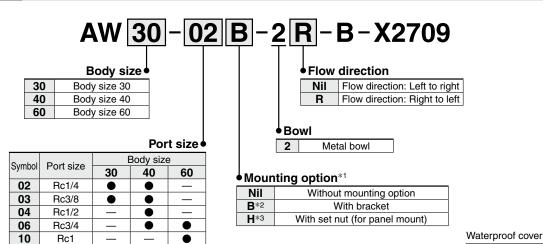
Specifications (The flow rate characteristics are the same as the standard product. Refer to the Web Catalog.)

Model	AW30	AW40	AW40-06	AW60						
Port size	1/4, 3/8	1/4, 3/8, 1/2	3/4	3/4, 1						
Pressure gauge port size	1/8									
Fluid	Air									
Proof pressure	1.5 MPa									
Max. operating pressure	1.0 MPa									
Set pressure range	0.05 to 0.85 MPa									
Ambient and fluid temperatures	−5 to 60°C (No freezing)									
Nominal filtration rating	5 μm									
Bowl material	Aluminum die-cast									

To ensure the safest possible operation of this product, please be sure to thoroughly read the "Safety Instructions" in our "Best Pneumatics" catalog before use.



How to Order (Option/Semi-standard symbol: When more than one specification is required, indicate in alphanumeric order.)



- *1 Options B and H are not assembled and supplied loose at the time of shipment.

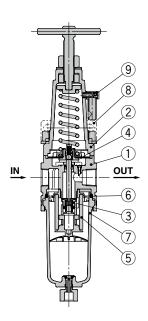
 The waterproof cover is also supplied loose at the time of shipment. After assembling B or H, be sure to assemble the waterproof cover so that it faces downward (towards the ground) as shown in the photo on the right.

 After tightening the waterproof cover by hand, retighten it approx. 1/2 turn with a tightening tool. The reference tightening torque is 1 to 1.5 N·m.
- *2 The bracket comes with set nuts (applicable to the AW30 to AW40). The AW60 includes 2 mounting screws.
- *3 Only for the AW30 and AW40. Panel mounting is not available for the AW60.
- * Pressure gauge is not available as an option. (When a pressure gauge is required, please contact SMC separately.)

Flat head screwdriver

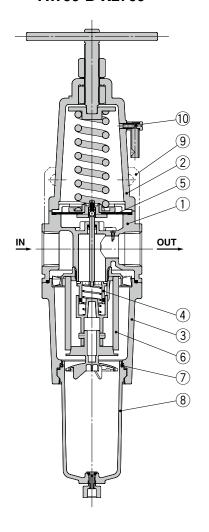
Construction

AW30/40-B-X2709



No.						
AW30 AW40	AW60	Description	Material	Color		
1	1	Body	Aluminum die-cast	White		
2	2	Bonnet	Aluminum die-cast	White		
_	3	Housing	Aluminum die-cast	White		
3	4	Valve assembly	Brass, HNBR	_		
4	5	Diaphragm assembly	Weatherable NBR	_		
5	6	Filter element	Non-woven fabric	_		
6	7	Bowl seal	NBR	_		
7	8	Bowl assembly	Aluminum die-cast	White		
8	9	Bracket assembly	Stainless steel	_		
9	10	Waterproof cover	Stainless steel	_		

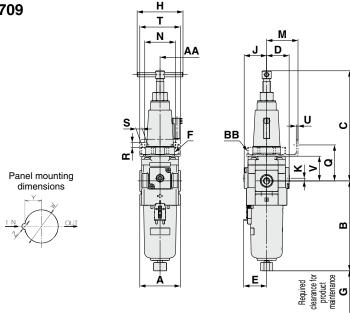
AW60-B-X2709





Dimensions

AW30/40-B-X2709



	[r										[mm]							
Model	Α	В	С	D	Е	F	G	Н	C	K	M	N	Ø	R	S	Т	U	V
AW30-B-X2709	53	117.6	144	29.4	30	M38 x 1.5	55	60	29.4	3.5	41	40	47	6.5	8	53	2.3	32.3
AW40-B-X2709	70	149.6	162	37.3	38.4	M42 x 1.5	80	60	37.3	1.5	50	54	59.2	8.5	10.5	70	2.3	40.7
AW40-06-B-X2709	75	151.6	164	37.3	38.4	M42 x 1.5	80	60	37.3	1.2	50	54	60.7	8.5	10.5	70	2.3	42.2

Model	W	Υ	Z	AA	BB
AW30-B-X2709	38.5	19	7	28.8	Width across flats 50
AW40-B-X2709	42.5	21	7	31.8	Width across flats 55
AW40-06-B-X2709	42.5	21	7	31.8	Width across flats 55

AW60-B-X2709

