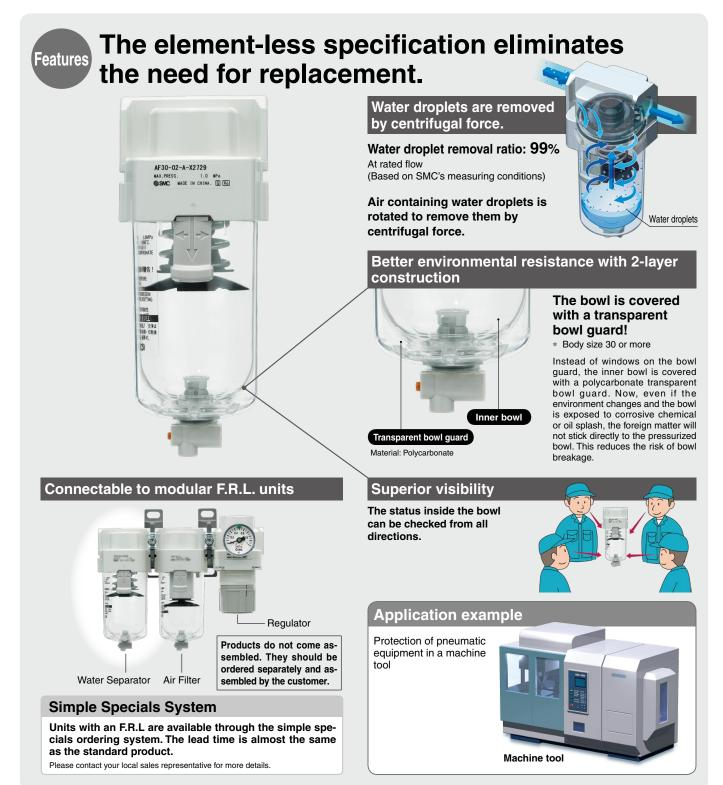
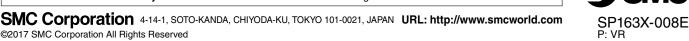
Contact our sales office for delivery dates and prices as this is a special model.



Water Separator Element-less specification AF20/30/40-00-0-A-X2729



To ensure the safest possible operation of this product, please be sure to thoroughly read the **▲** Caution "Safety Instructions" in our "Best Pneumatics" catalog before use.



©2017 SMC Corporation All Rights Reserved

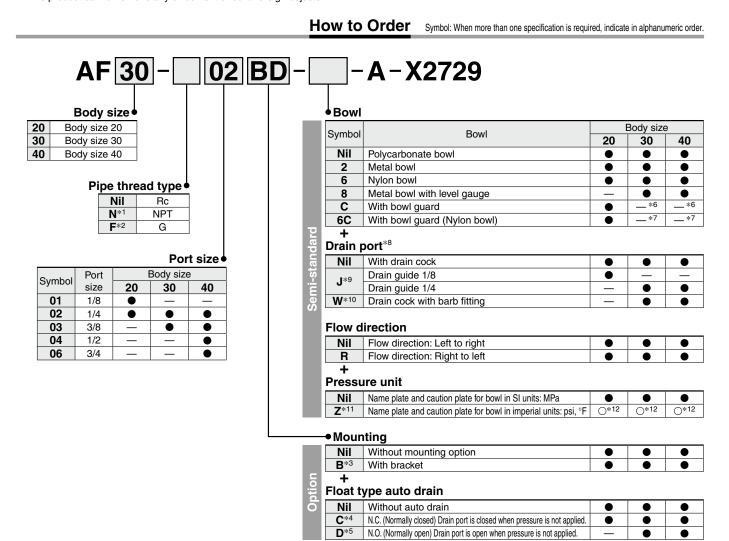
Specifications

Model	AF20-A-X2729	AF30-A-X2729	AF40-A-X2729	AF40-06-A-X2729								
Port size	1/8, 1/4	1/4, 3/8	1/4, 3/8, 1/2	3/4								
Fluid	Air											
Proof pressure	1.5 MPa											
Max. operating pressure	1.0 MPa											
Ambient and fluid temperatures	-5 to 60°C (No freezing)											
Water droplet removal ratio *1	99%											
Drain capacity [cm ³]	8 25 45 45											
Rated flow [L/min (ANR)] *2	600	1400	2000	2000								

*1 This shows the water droplet removal ratio at the rated flow rate under SMC's measuring conditions. This product can remove water droplets, but cannot remove other moisture content (water vapor). If the flow rate is less than the rated flow rate, the water droplet removal ratio will decrease.

*2 P1 = 0.7 MPa pressure. Be aware that when a fluid flows at a flow rate exceeding the rated flow rate, the accumulated condensate may be pulled up and may flow out to the outlet side.

* This product cannot remove any oil content or solid foreign objects.



- *1 Drain guide is an NPT thread. The auto drain port comes with a ø3/8" One-touch fitting (applicable to the AF30-A-X2729 and AF40-A-X2729)
- *2 Drain guide is a G thread. The auto drain port comes with a ø10 One-touch fitting (applicable to the AF30-A-X2729 and AF40-A-X2729).
- *3 Option B is not assembled and supplied loose at the time of shipment. Assembly consists of a bracket and 2 mounting screws.
- *4 When pressure is not applied, condensate which does not start the auto drain mechanism will be left in the bowl. Releasing the residual condensate before ending operations for the day is recommended.
- *5 If the compressor is small (0.75 kW, discharge flow is less than 100 L/min [ANR]), air leakage from the drain cock may occur during the start of operations. The N.C. type is recommended.
- *6 A bowl guard is provided as standard equipment (polycarbonate).
- *7 A bowl guard is provided as standard equipment (nylon).
- *8 The combination of float type auto drain C and D is not available.
- *9 Without a valve function
- *10 The combination of bowl 2 and 8 is not available.
- *11 For pipe thread type: NPT

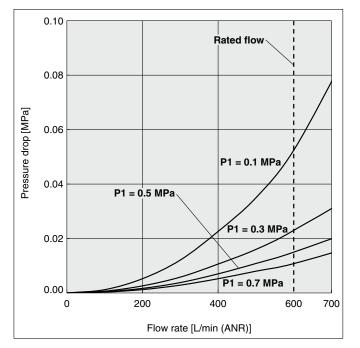
This product is for overseas use only according to the New Measurement Act. (The SI unit type is provided for use in Japan.)

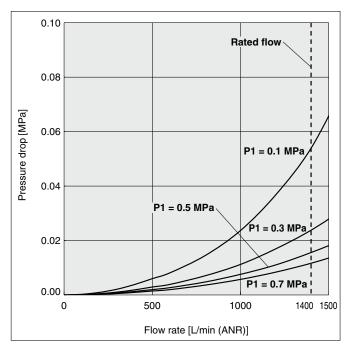
*12 O: For pipe thread type: NPT only



Flow Rate Characteristics (Representative values)

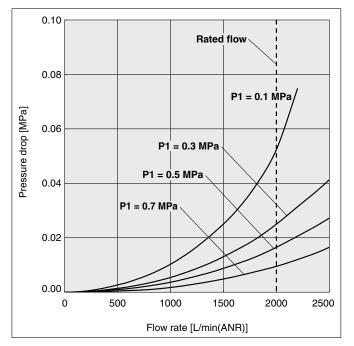
AF20-02-A-X2729



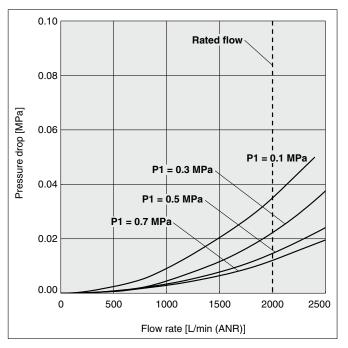


AF30-03-A-X2729

AF40-04-A-X2729



AF40-06-A-X2729



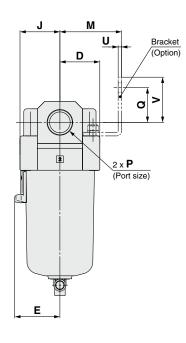
Water Separator Element-less specification *AF20/30/40-*___-*A-X2729*

۲Ľ

į

Dimensions

IN OUT O Drain A



Model		AF30 to 40-A-X2729					
Option Semi-standard specifications	With auto drain (N.C.)	Metal bowl	With drain guide	Metal bowl with drain guide	With auto drain (N.O./N.C.)		
Dimensions	<u>M5 x 0.8</u>	B	Width across flats 14	Width across	N.O.: Black N.C.: Gray		

Model	AF30 to 40-A-X2729													
Option Semi-standard specifications	Metal bowl	Metal bowl with drain guide	Metal bowl with level gauge	Metal bowl with level gauge, with drain guide	With drain guide	Drain cock with barb fitting								
Dimensions		Width across		Width across	Width across	Barb fitting applicable tubing: T0604								

Model	Р	Α	В	С	D	E	G	J
AF20-A-X2729	1/8, 1/4	40	87.6	9.8	20	—	25	20
AF30-A-X2729	1/4, 3/8	53	115.1	14	26.7	30	35	26.7
AF40-A-X2729	1/4, 3/8, 1/2	70	147.1	18	35.5	38.4	40	35.5
AF40-06-A-X2729	3/4	75	149.1	20	35.5	38.4	40	35.5

Model		Bracket mount							With auto drain	With barb fitting	With drain guide	Metal bowl	Metal bowl with drain guide	with level	Metal bowl with level gauge, with drain guide
	M N Q R S T U V				В	В	В	В	В	В	В				
AF20-A-X2729	30	27	22	5.4	8.4	40	2.3	28	104.9	—	91.4	87.4	93.9	—	—
AF30-A-X2729	41	35	23	6.5	13	53	2.3	30	156.8	123.6	121.9	117.6	122.1	137.6	142.1
AF40-A-X2729	50	52	26	8.5	12.5	70	2.3	35	186.9	155.6	153.9	149.6	154.1	169.6	174.1
AF40-06-A-X2729	50	52	25	8.5	12.5	70	2.3	34	188.9	157.6	155.9	151.6	156.1	171.6	176.1

