P: NZ



P.G.Information (Specialized product))

Special Temperature Environment $(-40^{\circ}C)$ Specifications SMC CORPORATION

4-14-1, SOTO-KANDA, CHIYODA-KU, TOKYO 101-0021, JAPAN URL: http://www.smcworld.com

Special Temperature Environment (-40°C) Specifications

Body Size:20

Body Size:30

Body Size:40

X2257

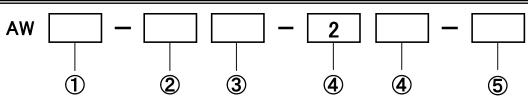
X2220

X2515

■ Feature: Special materials are used in the manufacturing of seals and resin parts to allow them to withstand various temperature conditions in cold climates.

Model	Ambient Temp.	Working Fluid Temp.
AW20-X2257	−40°C~ 85°C	−5°C ~ 60°C
AW30-X2220		(Should be no
AW40-X2515	-40 C~80 C	freezing)

■ How to Order:



(1)	Во	dy S	ize
\Box	20	30	40

	Po	ort Size
	01	Rc1/8
	02	Rc1/4
	03	Rc3/8
	04	Rc1/2
	06	Rc3/4
	F01	G1/8
(2)	F02	G1/4
2	F03	G3/8
	F04	G1/2
	F06	G3/4
	N01	NPT1/8
	N02	NPT1/4
	N03	NPT3/8
	N04	NPT1/2
	N06	NPT3/4

		Option
	Nil	Without mounting option
3	В	With bracket
	G	Round type pressure gauge
	Н	With set nut (for panel fitting)

		Semi-standard
	1	0.2MPa Setting
4	2	Metal Bowl
	Ν	Non-Relieving Type
	R	Flow Direction: Right→Left

Note) Only metal bowl [2] is available

lai L	/OWI [Z	j is ava	ilabic.						
WHI	EN SPE	CIFYING	MORE 1	THAN ON	E OI	PTIC	N,PLEAS	6E	
LI:	ST NUMI	ERICALL	Y THEN	ALPHAB	ETI(CALL	Υ.		
COME	LINATION	OF ACCEC	CODY	COMPINA	TION	٨٢	OUTTONE		
CUME	IINAIIUN	OF ACCES	DURT	COMBINA	HIIUN	UF	OPTIONS		
	В	BG		2	1 2	2	2NR		
	G	GH		2 N	1 2	2 N	12NR		
	Н			2 R	1 2	2 R			

♦AW / Configuration

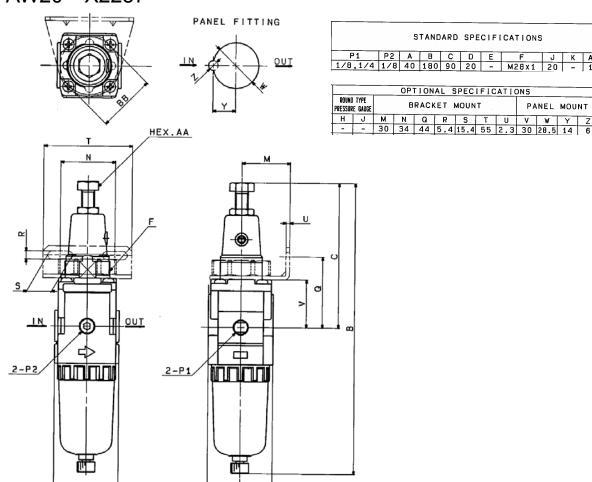
Model		1				2						3		4			
	Model	Body Size	Nil (Rc)	N (NPT)	F (G)	01	02	03	04	06	В	G	н	1	2	N	R
	Filter	20	•		•	•	•				•	Ж	•	X	•		
AW	Filter	30					•				•	•	•		•		
	Regulator	40			•		•	•	•	•	•	•	•	•	•	•	

■ Specifications:

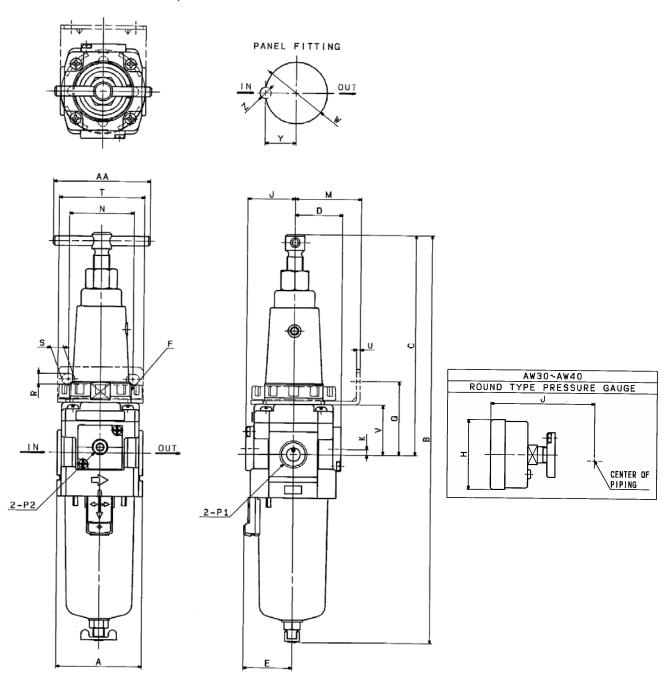
Proof Press.	1.5MPa	Working Fluid	Air
Max.Working Press.	1.0MPa	Rated Filtration	5µm
Set Press.	0.05 ∼ 0.85MPa		
0.2MPa Setting	0.02 ∼ 0.2MPa		

■Dimensions: mm

♦AW20-X2257



♦AW30-X2220, AW40-X2515



DIMENSIONS																									
1			_													OP	TION	AL S	SPEC	IFIC	ITA:	ONS			
MODEL No.	MODEL NO. STANDARD SPECIFICATIONS							ROUND TYPE Pressure gauge										MOU	NT						
	P1	P2	Α	В	C	D	E	F	J	K	AA	ВВ	н	J	м	N	G	P	S	Т	T ii	V	W	_	
AW30-X2220	1/4,3/8	1/8	53	254	137	29.5	30	M38x1.5	29.5	3.5	60	-	ø43	65	41	40	46	6.5	8	53	2.3	31	38.5	19	7
AW40-X2515	1/4,3/8,1/2	1/4	70	308	159	37.5		M42x1.5					+	75	50				10.5		2.3		42.5		
AW40-06-X2515	3/4	1/4	75	311	161	37.5		M42x1.5		1 2	60	-	ø43	75	50	54									
						1		1	10	1	_00		142	10	50	_54	29	0.0	110.5	ווו	2.3	40.5	42.5	21	- 7

Caution To ensure the safest possible operation of this product, please be sure to read thoroughly the "Safety Instructions" in our "Best Pneumatics" catalog before use.