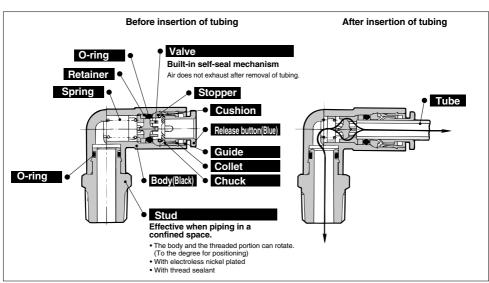
Self-seal Fittings **KC Series**





One-touch fitting (built-in self-seal mechanism) to prevent air exhaust when removing tube.

Best for multiple use areas when pressure cannot be shut down.

10 types are available.

Brass parts are electroless nickel plated.

Sealant is standard.



Applicable Tubing

	•	
Tubing material		Nylon, Soft nylon, Polyurethane
Tubing O.D.		ø4, ø6, ø8, ø10, ø12

Specifications

Fluid		Air				
Maximum operati	ng pressure	1 MPa				
Proof pressure		3 MPa				
Ambient and fluid	temperature	-5 to 60°C (No freezing)				
Thread	Mounting section	JIS B 0203 (Taper thread for piping) JIS B 0205 (Metric fine thread)				
	Nut section	JIS B 0205 (Metric fine thread)				
Seal on the thread	ds (Standard)	With thread seal				
Brass parts surfa	ce treatment (Standard)	Electroless nickel plated				

Principal Parts Material

Body	C3604, PBT
Stud	C3604 (Thread portion)
Chuck, Spring	Stainless steel 304
Guide	Stainless steel 304, PBT
Collet, Release button	POM
Valve, Retainer	POM
Stopper	C3604, POM
Seal, O-ring	NBR
Gasket	Stainless steel 304, NBR

KQ2

KQB2

KM

KF

M H/DL

KC

KK

KK130

DM

KDM KB

KR

KA

KQG2 KG

KFG2

MS

KKA

KP LO

MOD

MQR

IDK

IDK

KC Series

Model





Use to pipe in the same direction from female thread.

Straight union



Use to connect tubes in the same direction. One of two ports has a self-seal function.

Male elbow





Use to pipe at right angles to female thread.

Straight plug for frequent use / It can save tube cutting





labor in the case of frequent tube installation and removal. Use to connect a selfseal fitting and a tube in the same dierection.

Union tee



Use to connect tubes in both 90° directions.

Elbow plug for frequent use



It can save tube cutting labor in the case of frequen tube installation and removal. Use to connect a self-seal fitting and a tube at the right angles to a self-seal fitting.

Union "Y"



Use to branch line in the same direction. 2 branched ports has a self-seal function.

Check adaptor



Use to add the selfseal mechanism to the usual One-touch fittings, KQ series.





Use to connect tubes through a panel. One of two ports has a self-seal function.

Bulkhead connector

KCE





Use to connect male thead and tube through a panel.

Self-seal Fittings **KC** Series

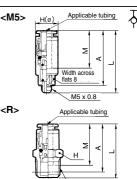
Male Connector: KCH

<M5>



Applicable tubing O.D. (mm)	Connection thread R M	Model	H (width across flats)	L	A *	М	(m	ve area m²) Urethane	Weight (g)	<
4	M5 x 0.8	KCH04-M5	9.8	30.8	27.3	18	2.1	2.1	8	
4	1/8	KCH04-01S	10	26.1	22.1	10	2.6	2.6	0	
	M5 x 0.8	KCH06-M5	11.8	32.4	28.9	19.5	2.4	2.4	10	
6	1/8	KCH06-01S	12	37.4	33.4	19	6.8	6.8	16	
	1/4	KCH06-02S	14	28.9	22.9	19	0.6	0.6	14	
	1/8	KCH08-01S	14	42.4	38.4	21.5	16.2	13.1	20	
8	1/4	KCH08-02S	14	45.7	39.7				27	
	3/8	KCH08-03S	17	34	27.5				25	
10	1/4	KCH10-02S	17	50.5	44.5	24	25.6	20.4	34	^
10	3/8	KCH10-03S	''	51.5	45	24	25.6	20.4	43	
12	3/8	KCH12-03S	19	54.2	47.7	25.5	35.4	30.4	48	
12	1/2	KCH12-04S	22	41.6	33.6	23.3	35.4	30.4	41	

^{*} Reference dimensions after R thread installation.

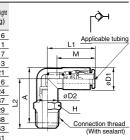


Male Elbow: KCL



r	(CL													
	Applicable tubing	thread R	Model	H (width across	ø D 1	ø D 2	L1	L2	A *	М	Effectiv (mi		Weight	
	O.D. (mm)	M		flats)							Nylon	Urethane	(9)	
	4	M5 x 0.8	KCL04-M5	8	10.4	8	25.3	16.7	18.4	18	1.9	1.9	6	
	4	1/8	KCL04-01S	10	10.4	10	25.3	22.1	24.2	10	2.3	2.3	11	
		M5 x 0.8	KCL06-M5	8		8	26.8	17.4	20.3	19.5	2.2	2.2	7	
	6	1/8	KCL06-01S	12	12.8	12	28	24.2	27.5	19			13	
		1/4	KCL06-02S	14		12	20	28.6	29.5	19	6.2	6.2	21	
		1/8	KCL08-01S	14				26.2	30.7		13.0		16	_
	8	1/4	KCL08-02S	14	15.2	14	34.1	30.6	32.7	21.5		10.5	24	
		3/8	KCL08-03S	17				30	34.2				37	
	10	1/4	KCL10-02S	17	18.5	17	38	33.4	37.2	24	19.5	16.5	29	-
	10	3/8	KCL10-03S	''	16.5	17	30	34.8	38.7	24	19.5	16.5	38	
	12	3/8	KCL12-03S		20.0	40.7	39.2	44.3	OF F		04.0	63		
	12	1/2	KCL12-04S	22	20.9	20.9	40.7	42.3	45.7	25.5	24.8 21	21.3	81	

^{*} Reference dimensions after R thread installation.

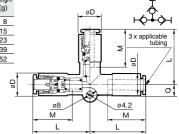


Connection thread (With sealant)

Union Tee: KCT



Applicable tubing	Model	øD	L	Q	м	Effectiv (m)		Weight
O.D. (mm)						Nylon	Urethane	(g)
4	KCT04-00	10.4	28.6	5.3	18	2.8	2.8	8
6	KCT06-00	12.8	32.7	6.1	19	7.6	7.6	15
8	KCT08-00	15.2	39.2	7.1	21.5	13.7	11.1	23
10	KCT10-00	18.5	45.5	7.9	24	21.1	19.0	39
12	KCT12-00	20.9	49.2	8.6	25.5	28.3	243	52



Click here for applicable color caps.

KQ2 KQB2

KS KX

KF

M H/DL L/LL

> KC KK

KK130 DM

KDM KB

KR KA

KQG2

KG

KFG2 MS

KKA

KP LQ

MQR

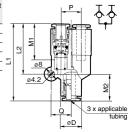
IDK

KC Series

Union "Y": KCU



Applicable tubing O.D. (mm)	Model	øD	L1	L2	Р	Q	M1	M2	(m	ve area m²) Urethane	Weight (a)	
4	KCU04-00	10.4	43.1	27.3	10.4	10.6	18	16	3.7	3.7	8	
6	KCU06-00	12.8	48	31.2	12.8	12.5	19	17	10.0	10.0	14	
8	KCU08-00	15.2	57.6	38.9	15.2	14.7	21.5	18.5	21.7	15.1	22	
10	KCU10-00	18.5	65.2	44.9	18.5	17.1	24	21	33.3	25.6	37	
12	KCU12-00	20.9	70.1	48.8	20.9	19.1	25.5	22	48.9	38.7	49	-



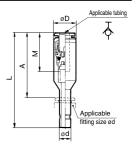
Check Adaptor: KCJ



Applicable tubing		Applicable fitting size		L	А	м	Effectiv (mr		Weight	
O.D. (mm)		ø d					Nylon	Urethane	(g)	
4	KCJ04-99	4	9.8	49.5	33.5	18	2.6	2.6	9	
6	KCJ06-99	6	11.8	54	37	19	6.8	6.8	13	
8	KCJ08-99	8	14	61	42.5	21.5	16.2	13.1	20	
10	KCJ10-99	10	17	70.4	49.4	24	25.6	20.4	33	
12	KCJ12-99	12	19	74.4	52.4	25.5	35.4	30.4	43	

Connecting products with metal rods

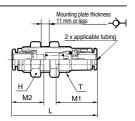
Products with metal rods cannot be connected to Series KQ2 One-touch fittings. If connected, the metal rod cannot be retained by the chuck of the One-touch fitting and products with metal rods may project during pressurization, causing serious personal injury or accident.



Bulkhead Union: KCE



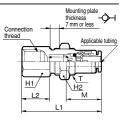
Applicable tubing O.D. (mm)	Model	T (M)	H (width across flats)	L	Mounting hole	М1	M2	Effectiv (mi Nylon	m²)	Weight (a)
4	KCE04-00	M12 x 1	14	42	13	18	16	2.6	2.6	21
6	KCE06-00	M14 x 1	17	45.5	15	19	17	6.8	6.8	30
8	KCE08-00	M16 x 1	19	52.5	17	21.5	18.5	16.2	13.1	39
10	KCE10-00	M20 x 1	24	59.5	21	24	21	25.6	20.4	84
12	KCE12-00	M22 x 1	27	63.2	23	25.5	22	35.4	30.4	115



Bulkhead Connector: KCE



Applicable tubing O.D. (mm)	Connection thread Rc	Model	T (M)	H1 (width across flats)	H2 (width across flats)	L1	L2	Mounting hole	M	Effectiv (mi Nylon	m²)	Weight (a)
4	1/4	KCE04-02	M12 x 1	17	14	40.5	14.7	13	18	2.6	2.6	32
6	1/4	KCE06-02	M14 x 1	17	17	42.7	14.7	15	19	6.8	6.8	36
8	3/8	KCE08-03	M16 x 1	19	19	49.4	15	17	21.5	16.2	13.1	42
10	3/8	KCE10-03	M20 x 1	22	24	53.9	14.2	21	24	25.6	20.4	79
12	3/8	KCE12-03	M22 x 1	24	27	56.1	13.7	23	25.5	35.4	30.4	105



Click here for applicable color caps.

Self-seal Fittings **KC** Series

Straight Union: KCH



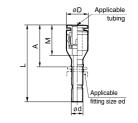
	-								
Applicable tubing	Model	øD	L	M1	M2	Effectiv (mi		Weight	
O.D. (mm)						Nylon	Urethane	(g)	
4	KCH04-00	10.4	42.1	18	16	2.6	2.6	5	
6	KCH06-00	12.8	45.8	19	17	6.8	6.8	7	
8	KCH08-00	15.2	52.8	21.5	18.5	16.2	13.1	10	
10	KCH10-00	18.5	59.8	24	21	25.6	20.4	18	
12	KCH12-00	20.9	63.5	25.5	22	35.4	30.4	24	

	2 x applicable tubing
	Q
M2 M1	

Straight Plug for Frequent Use:KCH



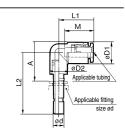
Applicable tubing		Applicable fitting size	øD	L	А	м		ve area m²)	Weight	
O.D. (mm)		ød					Nylon	Urethane	(g)	
4	KCH04-99	4	9.8	40.6	22.6	16	5.6	4	5	
6	KCH06-99	6	11.8	43.1	24.1	17	13.1	10.4	8	
8	KCH08-99	8	14	46.7	25.2	18.5	26.1	18.0	11	
10	KCH10-99	10	17	52.6	28.6	21	41.5	29.5	18	
12	KCH12-99	12	19	54.9	29.4	22	58.3	46.1	24	



Elbow Plug for Frequent Use: KCL



ioi i roquoni occi Roz													
	Applicable tubing O.D. (mm)	Model	Applicable fitting size ød	ø D1	ø D2	L1	L2	A	М	Effectiv (m Nylon	ve area m²) Urethane	(a)	_
	4	KCL04-99	4	10.4	10	18	34.3	22.6	16	4.2	4.2	7	
	6	KCL06-99	6	12.8	10	20	36.5	24.1	17	11.4	9.0	8	
	8	KCL08-99	8	15.2	12	23	40.3	25.2	18.5	21.6	14.9	12	
	10	KCL10-99	10	18.5	17	26.5	44.3	28.6	21	35.2	25.0	25	
	12	KCL12-99	12	20.9	17	28.5	46.8	29.4	22	50.2	39.7	30	



Click here for applicable color caps.

KQ2

KQB2

KM

KF M

H/DL L/LL

KK

KK130

DM KDM

КВ

KR KA

KQG2 KG

KFG2

MS

KKA KP

LQ

MQR

IDK

\triangle

KC Series/Specific Product Precautions

Be sure to read this before handling the products. Refer to back page 50 for Safety Instructions and pages 13 to 17 for Fittings and Tubing Precautions.

No. of Insertions and Removals from Self-seal Fittings

⚠ Caution

- The number of insertions and removals as a rough guide is as follows
 - Tube300 times
 - Metal stem 1000 times

Self-seal fittings that have once been attached to connecting plugs cannot be used for tube connection.

It cannot be secured and the fittings will be lurched.

Installation of Self-seal Fittings

⚠ Caution

 The fitting should be installed (installation of R thread portion) by screwing with a spanner at the hexagonal portion of the body. The position of spanner should be a root as close as possible to R thread.

Hex. across flats may be deformed, if using an improper wrench for hex. across flats.

Tightening the Thread Portion of an M5 Size Fittings

⚠Caution

 First, tighten it by hand, then give it an additional 1/6 turn with the wrench.

Excessive tightening may damage the threaded portion or deform the gasket to cause air leakage. Insufficient tightening may leave the thread loosened or cause air leakage.

Mounting/Piping

⚠ Caution

 When mounting tubes, resin plugs, reducers, etc., do not press the release button. This may cause those parts to come off.

In particular, be aware that when products, such as plug-in elbows or reducers, etc. are mounted, the release button of the fitting on the connection side may be pressed easily due to product handling during piping work.

Distinction of Plug and Applicable Fittings

. Caution

- The applicable fitting should be chosen depending on the type of plug.
- Check Adaptor

How to use: Use it for addition of self-seal mechanism to a standard One-touch fitting. Self-seal fittings with check adaptor are not available. It causes air leakage.



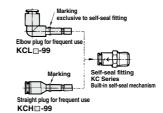
Elbow plug for frequent use, straight plug for frequent use.

How to use: For use in the case of frequent tube installation and removal, tube cutting labor can be saved.

These plugs cannot be connected to One-touch fittings other than self-seal fittings KC series.

If connected, the metal rod cannot be retained by the chuck of the One-touch fitting and elbow plug for frequent use/straight plug for frequent use may project during pressurization, causing serious personal injury or accident.

Note the exclusive marking for self-seal fittings before use.



2. Connecting products with metal rods

Products with metal rods cannot be connected to KQ2 series One-touch fittings.

If connected, the metal rod cannot be retained by the chuck of the One-touch fitting and products with metal rods may project during pressurization, causing serious personal injury or accident

After attaching products with attached metal rods, to the One-touch fitting, do not use tubes, resin plugs, or reducers, etc. This may cause releasing.

For details about One-touch fittings that can connect KCJ model, contact SMC.

Tube Insertion and Removal under Pressurized Condition

∧ Caution

 When inserting/removing the tubing is difficult under a pressurized condition, it should be inserted or removed by lowering the pressure or after fully exhausting.

