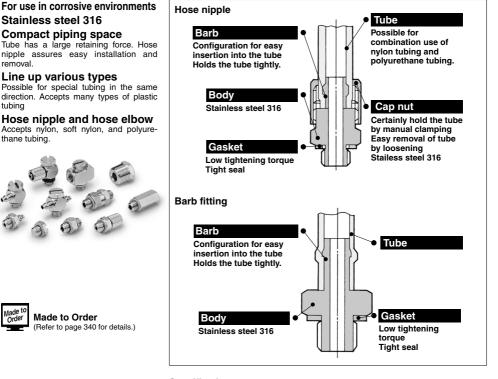
Miniature Fittings Stainless Steel 316 MS Series RoHS Applicable Tubes: ø3.2, ø4, ø6 Connection Thread: M5, R 1/8



Specifications

Applicable tubing material	Nylon	Soft nylon		Polyurethane	PFA (1)	FEP ⁽²⁾	Modified PTFE ⁽³⁾	Wear resistant polyurethane (4)
Applicable tubing O.D./I.D.	ø4/ø2.5 ø6/ø4	ø3.18/ø2.18	ø4/ø2.5 ø6/ø4	ø3.18/ø2 ø4/ø2.5 ø6/ø4	ø4/ø2.5 ø6/ø4	ø4/ø2.5 ø6/ø4	ø4/ø2.5 ø6/ø4	ø4/ø2.5 ø6/ø4
Fluid				Air, N2, W	ater (5, 6, 7)			
Maximum operating pressure (at 20°C)	1.5 MPa	1 MPa		0.8 MPa	1 MPa	1.5 MPa	1.4 MPa	0.8 MPa
Ambient and fluid temperature		-5 to 60°C, Water: 0 to 40°C (No freezing)						
Connection size	M5, R1/8					15		
Thread	JIS B0205 (Metric fine thread)			JIS B0205, Class 2				
Inread	JIS B0203 (Taper thread for piping)			(Metric fine thread)				

Note 1), Note 2), Note 3), Note 4) Applicable only for hose nipple type.

Note 5) Barb fitting, barb elbow and barb tee are not compatible with water.

Note 6) Deionized water is not recommended for use as it may affect the material used in the fittings. In addition, it is known to degrade the water quality.

Note 7) As the universal nipple comes with grease, it cannot be used when N2 is used as clean, dry air.

Principal Parts Material

Madaulat	Body	Stainless steel 316
Material	Gasket	PVC, Nylon 66, GF30%

tubing



<u>Model</u>

Model	Description	Applicati	on	Note	
MS-5AU-3	Barb fitting for soft tube	For soft nylor	n tube	ø3.18/ø2.18 x M5	
MG-3AU-3		For polyuretha	ane tube	ø3.18/ø2 x M5	
MS-5AU-4		For soft nylor		ø4/ø2.5 x M5	
MS-5AU-6	P.338	polyurethane	tube	ø6/ø4 x M5	
NO 5411110	Barb elbow for soft tube	For soft nylon tube	ld axis	ø3.18/ø2.18 x M5	
MS-5ALHU-3		For polyurethane tube	d the stu	ø3.18/ø2 x M5	
MS-5ALHU-4	E.	For soft nylon and	3ody rotates at 360° around the stud axis	ø4/ø2.5 x M5	
MS-5ALHU-6	P.338	polyurethane tube	Body rotates	ø6/ø4 x M5	
MS-5H-4	Hose nipple	For nylon, so	ft nylon,	ø4/ø2.5 x M5	
MS-5H-6	P.338	and polyurethane tube		ø6/ø4 x M5	
	Hose elbow				
MS-5HLH-4		 For nylon, s nylon, and polyurethar 		ø4/ø2.5 x M5	
MS-5HLH-6	P.338	Body rotate 360° aroun stud axis	s at	ø6/ø4 x M5	

					1
Model	Description	Applicat	ion	Note	
MS-5UL	Universal elbow		Body rotates at 360° around the stud axis		KQ2
	P.338 Universal				KOB2
MS-5UT	tee	Body rotates around the stu		M5 female x M5 female	KS
	P.338			x M5 male	KX
	Bushing	For reducing	Rc 1/8	B 1/8	КМ
MS-5B	P.339	female to M5	female	x M5 female	KF
	Plug				М
MS-5P	P.339	Use to plug M5 port.	unused		H/DL L/LL
	Extention fitting	Solid piece	moves		KC
MS-5J		fitting up from work piece		M5 male x M5 female	КК
	P.339 Nipple	Fitting to wor		M5 male	KK130
MS-5N	P.339	and fitting to connection	and fitting to fitting connection		DM
	Universal nipple	Body rotates	at 2000	M5 male	KDM
MS-5UN	P.339	around the s		x M5 male	KB
	Barb tee for soft tube	For soft nylon tube	d axis	ø3.18/ø2.18 x M5	KR
MS-5ATHU-3		polyurethane tube	Body rotates at 360° around the stud axis	ø3.18/ø2 x M5	KA
			around		KQG2
MS-5ATHU-4	Frank Fr	For soft nylon and	t 360° ε	ø4/ø2.5 x M5	KG
		and polyurethane tube	tates at		KFG2
MS-5ATHU-6			ody rol	ø6/ø4 x M5	MS
	P.339		Ш		KKA

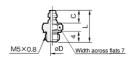
KP LQ MQR T

MS Series

Barb Fitting for Soft Tube: MS-5AU-3/4/6



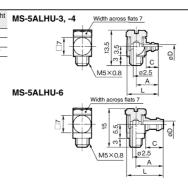
Model	С	øD	L	Effective area (mm ²)	Weight (g)
MS-5AU-3	4.5	1.6	11.5	1.7	1.4
MS-5AU-4	5	1.8	12	2.1	1.5
MS-5AU-6	7	2.5	14	4.0	1.7
	MS-5AU-3 MS-5AU-4	MS-5AU-3 4.5 MS-5AU-4 5	MS-5AU-3 4.5 1.6 MS-5AU-4 5 1.8	Model C ØD L MS-5AU-3 4.5 1.6 11.5 MS-5AU-4 5 1.8 12	MS-5AU-3 4.5 1.6 11.5 1.7 MS-5AU-4 5 1.8 12 2.1



Barb Elbow for Soft Nylon: MS-5ALHU-3/4/6



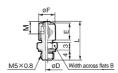
Model	A	с	øD	L	Effective area (mm²)	Weigh (g)
MS-5ALHU-3	8	4.5	1.6	11.8	1.1	3
MS-5ALHU-4	8.8	5	1.8	12.6	1.4	3.1
MS-5ALHU-6	10.8	7	2.5	14.6	2.4	3.7



Hose Nipple: MS-5H-4/6


.....

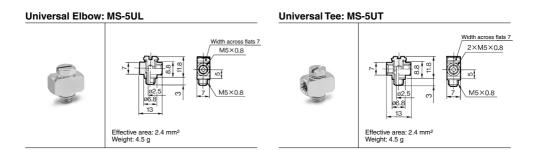
110	Model	в	øD	L	Е	øF	М	Effective area (mm²)	Weight (g)
44	MS-5H-4	7	1.8	15.5	7	6.5	5	2.1	2.5
	MS-5H-6	8	2.5	16.5	8	8.5	6	4.0	3.7



G

Hose Elbow: MS-5HLH-4/6

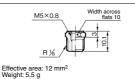




Miniature Fittings **MS** Series

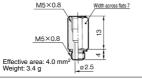
Bushing: MS-5B





Extension Fitting: MS-5J



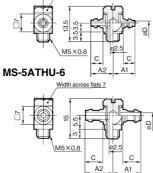


Barb Tee for Soft Tube: MS-5ATHU-3/4/6

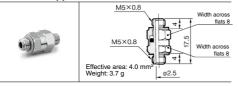
Model	A1	A2	С	øD	Effective area (mm²)	Weight (g)
MS-5ATHU-3	8	8.3	4.5	1.6	1.1	3.4
MS-5ATHU-4	8.8	8.8	5	1.8	1.4	3.6
MS-5ATHU-6	10.8	10.8	7	2.5	2.4	4.2



MS-5ATHU-3, -4 Width across flats 7

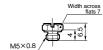


Universal Nipple: MS-5UN



Plug: MS-5P

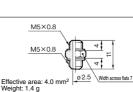




Weight: 1.2 g

Nipple: MS-5N







IDK

MS Series Made to Order Specifications



Please contact SMC for detailed dimensions, specifications and lead times.

Gasket Material Modification

Symbol	Specifications					
	Gasket material: Stainless steel 304, NBR					
X83	Applicable thread	Gasket part no.				
	M5	M-5G2				
	Gasket material: Stainless steel 316, Special FKM					
X112	Applicable thread	Gasket part no.				
	M5	M-5G3				

Suffix "-X83" to the end of part number. Example) MS-5AU-4-X83

Spare Parts

Description	Part no.	Applicable thread	Material	Applicable model
	M-5G1		PVC	—
	M-5G2	<u>із</u> М5	Stainless steel 304, NBR	—
	M-5G3		Stainless steel 316, Special FKM	—
Gasket	M-5GH		Nylon 66, GF30%	MS-5ALHU-6 MS-5HLH-4 MS-5HLH-6 MS-5ATHU-6
Con nut	MS-5-4-P01	_	Stainless steel 316	MS-5H-4 MS-5HLH-4
Cap nut	MS-5-6-P01	_	Stainless steel 316	MS-5H-6 MS-5HLH-6

APrecautions

- Be sure to read this before handling the products.
- Refer to back page 50 for Safety Instructions and pages 13 to 17 for Fittings and Tubing Precautions.

Tightening of M5 Thread

▲Caution

1. Tighten by hand, and give it an additional rotation with a wrench.

Please check the number of tightening revolutions using the table below. If tightened excessively, thread portion may be deformed. This will cause air leakage. On the contrary, if tightened insufficiently, thread may loosen causing air leakage.

Thread	Model	Number of tightening rotations		
	MS-5AU-D			
	MS-5H-			
	MS-5P	Approx. 1/6 to 1/4 rotation Note)		
	MS-5J	Approx. 1/6 to 1/4 rotation (1010)		
	MS-5N			
M5	MS-5UN			
	MS-5ALHU-			
	MS-5HLH-			
	MS-5ATHU-	Approx. 1/2 rotation Note)		
	MS-5UL			
	MS-5UT			

Note) As a guideline, the tightening torque should be 1 to 1.5 N·m.

Use of Tube with Hose Nipple

Caution

- Cut the tube perpendicularly to the tube axis to a little longer length than required (use tube cutter "TK-1", "TK-2", "TK-3", "TK-5" or "TK-6").
- 2. Pass the tube through the cap nut.
- Push the tube until it comes to the end of the barb portion, or it may cause air leakage or hose releasing.
- 4. Tighten the cap nut firmly by hand on the fitting.

Use of Tube with Barb Fitting

▲Caution

- Cut the tube perpendicularly to the tube axis to a little longer length than required (use tube cutter "TK-1", "TK-2", "TK-3", "TK-5" or "TK-6").
- Push the tube until it comes to the end of the barb portion, or it may cause air leakage or release hose.

