Made to Order Common Specifications: -XC24: With Magnetic Shielding Plate -XC25: No Fixed Throttle of Connection Port



30 With Magnetic Shielding Plate

Symbol

Shields against the magnetic leaked from external slider.

Applicable Series

| Series | Description | Model | Action | Vol. no. (for std model) | | |
|--------|---------------------------------------|-------|---------------|--------------------------|--|--|
| СҮЗ | Magnetically coupled rodless cylinder | CY3B | Double acting | 2-1 From P. 1468 | | |
| REA | Sine rodless cylinder | REA | Double acting | 2-3 From P. 25 | | |

-XC24



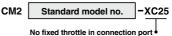
Type with no restrictor on the port, since it's using air-hydro type on the rod cover and the head cover of air cylinder CM2 series.

Applicable Series

| Series | Series Description | | Action | Vol. no. (for std model | |
|--------|-------------------------------------|---------|--------------------------------------|-------------------------|--|
| | | CM2-Z | Double acting, Single rod | | |
| | Air cylinder | CIVI2-Z | Single acting (Spring return/extend) | | |
| | | CM2W-Z | Double acting, Double rod | | |
| | | CM2K-Z | Double acting, Single rod | | |
| CM2 | Non-rotating rod type | CM2KW-Z | Double acting, Double rod | 2-1 From P. 172 | |
| | | GW2KW-Z | Single acting (Spring return/extend) | | |
| | Direct mount type | CM2R-Z | Double acting, Single rod | | |
| | Non-rotating rod, Direct mount type | CM2RK-Z | Double acting, Single rod | | |
| | Smooth cylinder | CM2Y-Z | Double acting, Single rod | | |

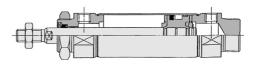
* Except with air cushion (Standard equipment)

How to Order



Specifications: Same as standard type

Construction

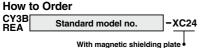


* External dimensions are the same as standard CM2 series.

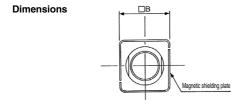
∧ Caution

1. Use a shock absorber, etc.

When the piston speed exceed 750 mm/s, make sure that direct impact does not apply on the cylinder cover by using an external stopper (shock absorber, etc).



Specifications: Same as standard type



| Dimensions | Bore size (mm) | | | | | | | | |
|------------------------|----------------|-------------|-----|-------------|-------------|-------------|-------------|-------------|-------------|
| Dimensions | ø 6 | ø 10 | ø15 | ø 20 | ø 25 | ø 32 | ø 40 | ø 50 | ø 63 |
| □B | 19 | 27 | 37 | 38 | 48 | 62 | 72 | 88 | 102 |
| Standard external (B) | 17 | 25 | 35 | 36 | 46 | 60 | 70 | 86 | 100 |

* Dimensions except mentioned above are the same as standard type.

* BEA is a25 to a63