### **Made to Order Common Specifications:**

# -XC28: Compact Flange Made of SS400



## 35 Compact Flange Made of SS400

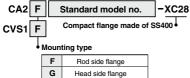
Symbol -XC28

Width of a flange bracket on the rod and head side has the same dimensions as the cylinder's rod cover to save the mounting space. (Flange shape and FV-dimensions are only different from the standard type.)

**Applicable Series** 

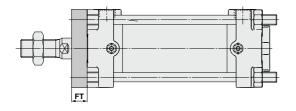
| Series | Description                | Model  | Action                    | Vol. no. (for std model) |
|--------|----------------------------|--------|---------------------------|--------------------------|
| CA2    | Air cylinder               | CA2-Z  | Double acting, Single rod |                          |
|        |                            | CA2W-Z | Double acting, Double rod |                          |
|        | Non-rotating rod type      | CA2K   | Double acting, Single rod | <b>2</b> -1 From P. 470  |
|        |                            | CA2KW  | Double acting, Double rod |                          |
|        | With end lock              | CBA2   | Double acting, Single rod |                          |
|        | Smooth cylinder            | CA2Y-Z | Double acting, Single rod |                          |
| с٧     | Valve mounted air cylinder | CVS1   | Double acting, Single rod | <b>2</b> -3 From P. 832  |
|        |                            | CVS1K  | Double acting, Single rod | 2-3 FIOIII P. 632        |

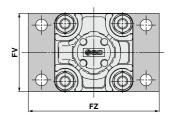




### Specifications: Same as standard type

#### **Dimensions**





|                |    |     | (mm) |
|----------------|----|-----|------|
| Bore size (mm) | FT | FV  | FZ   |
| 40             | 12 | 60  | 100  |
| 50             | 12 | 70  | 110  |
| 63             | 15 | 85  | 130  |
| 80             | 18 | 102 | 160  |
| 100            | 18 | 116 | 180  |
|                |    |     |      |

\* Other dimensions are the same as flange on the rod side and head side of standard type. (Figure is the case of flange on the rod side.)