Made to Order Common Specifications: -XC92: Dust Resistant Actuator



65 Dust Resistant Actuator

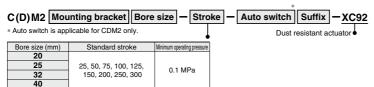
Symbol -XC92

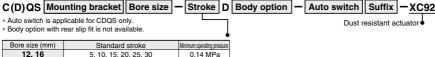
Applicable for environments with flying micro-powder (20 to 30 µm) such as ceramic powder, toner powder, paper powder, and metallic powder (except weld spatter). 4 times stronger than the standard model

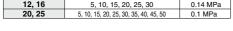
Applicable series

Series	Description/Type	Model	Action	Remark (s)	Vol. No. (for std model)
CM2	Air Cylinder	CM2	Double acting, Single rod	Compatible with cylinders with rubber bumper	2 -1 P. 172
cqs	Compact Cylinder	cqs	Double acting, Single rod		2 -1 P. 693
CQ2	Compact Cylinder	CQ2-Z	Double acting, Single rod	Applicable to ø32 to ø100.	2 -1 P. 773
MGP	Compact Guide Cylinder	MGP	Double acting, Single rod		2 -2 P. 432

How to Order

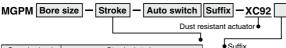






C(D) Q2 | Mounting bracket | Bore size Stroke D Body option Auto switch Suffix XC92 * Auto switch is applicable for CDQ2 only. Dust resistant actuator * Body option with rear slip fit is not available.

Bore size (mm)	Standard stroke	Minimum operating pressure
32, 40	5, 10, 15, 20, 25, 30, 35, 40, 45, 50, 75, 100	0.1 MPa
50 to 100	10, 15, 20, 25, 30, 35, 40, 45, 50, 75, 100	0.1 MPa

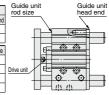


Standard stroke
10, 20, 30, 40, 50, 75, 100
20, 30, 40, 50, 75, 100, 125, 150, 175, 200
25, 50, 75, 100, 125, 150, 175, 200

Specifications other than minimum operating pressure are the same as standard model.

Julia						
Symbol	Type	Drive unit	Guide unit			
Syllibol	туре	Dilve unit	Rod side	Head end		
Nil	With lube-retainers on one side	side O -				
W	With lube-retainers on both sides	0	0 0			
	Bore size	Minimum	Minimum operating pressur			
XC92	ø12, ø16	0.2 MPa				
XC92	ø20 to ø100	0.15 MPa				

With lube-retainers on both sides				
Bore size	Minimum operating press			
ø12, ø16	0	.2 MPa		
ø20 to ø100	0	.15 MP	а	
ø12, ø16	0.25 MPa			
ø20 to ø100	0	.2 MPa		
	Bore size Ø12, Ø16 Ø20 to Ø100 Ø12, Ø16	Bore size Minimum Ø12, Ø16 0 Ø20 to Ø100 0 Ø12, Ø16 0	Bore size Minimum operating #012, 016 0.2 MPa #020 to #0100 0.15 MP #012, #016 0.25 MP	







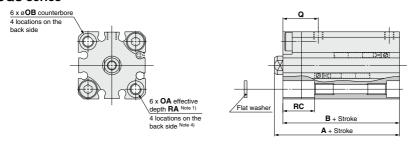
Made to Order Common Specifications: -XC92: Dust Resistant Actuator



65 Dust Resistant Actuator

Dimensions (Other dimensions are the same as the standard type.)

CM2 series: The same as the standard type CQS series



Note 1) For the standard type ø12 and ø16 with 5 strokes, ø20 with 15 strokes or less, and ø25 with 5 or 10 strokes, and for models with an auto switch and built-in magnet of ø20 with 5 strokes, the through-hole is threaded over the entire length.

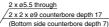
Note 2) Be sure to use the attached flat washer for mounting cylinder with through-holes.

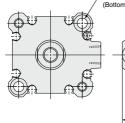
Note 3) For models with a rubber bumper, the stroke tolerance does not include bumper deflection.

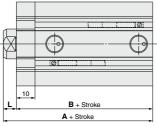
Note 4) 2 locations on the back side for the standard-type ø20 with 15 strokes or less and ø25 with 10 strokes, and for models with an auto switch and built-in magnet of ø20 with 5 strokes.

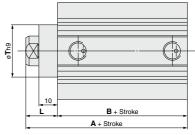
									(111111)
Bore size	Α		E	Q	OA	ОВ	RA	RC	
(mm)	Without auto switch	nout auto switch With auto switch		With auto switch	Q	UA	ОВ	na	nc
12	30.5	35.5	27	32	17.5	M4 x 0.7	6.5	7	14
16	30.5	35.5	27	32	17.5	M4 x 0.7	6.5	7	14
20	34	44	29.5	39.5	19	M6 x 1.0	9	10	17
25	37.5	47.5	32.5	42.5	21	M6 x 1.0	9	10	17

CQ2 series









ø32

						(mm)
Bore size		4	E		-	
(mm)	Without auto switch With auto switch		Without auto switch	With auto switch	_	•
32	40 (50)	50	33 (43)	43	7	_
40	46.5 (56.5)	56.5	29.5 (39.5)	39.5	17	28
50	48.5 (58.5)	58.5	30.5 (40.5)	40.5	18	35
63	54 (64)	64	36 (46)	46	18	35
80	63.5 (73.5)	73.5	43.5 (53.5)	53.5	20	43
100	75 (85)	85	53 (63)	63	22	59

ø40 to ø100

Note 1) For cylinders with rubber bumper, stroke tolerance does not include the amount of bumper change.

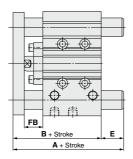
Note 2) Dimensions inside () are for 75, 100st.

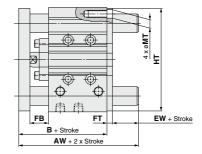
Symbol

-XC92

Dimensions (Other dimensions are the same as the standard type.)

MGP series





With Lube-retainers on one side

D	Α					
Bore size (mm)	50 st or less	Over 50 st and 200 st or less*	В	50 st or less	Over 50 st and 200 st or less*	FB
12	52	70.5	52	0	18.5	15
16	56	74.5	56	0	18.5	15
20	63	94.5	63	0	31.5	16
25	63.5	95	63.5	0	31.5	16
32	97	112	69.5	27.5	42.5	20
40	97	112	76	21	36	20
50	106.5	128	82	24.5	46	22
63	106.5	128	87	19.5	41	22
80	125	152	106.5	18.5	45.5	28
100	147	172	126	21	46	35

^{*} The standard stroke for ø12 and ø16 is 100 st.

With Lube-retainers on both sides							
Bore size (mm)	AW	В	EW	FB	FT	МТ	нт
12	63	52	6	15	5	5	57
16	67	56	6	15	5	6	64
20	74	63	6	16	5	6	80
25	74.5	63.5	6	16	5	7	92
32	82.5	69.5	7	20	6	8.5	110
40	89	76	7	20	6	8.5	118
50	95	82	7	22	6	11	146
63	100	87	7	22	6	11	160
80	120.5	106.5	8	28	6	14	200
100	143	126	8	35	a	16	238

